# INSPIRATION

BEAUTIFULLY CRAFTED











### ALUMINUM CLAD WOOD

Beautiful wood inside. Weatherproof, low maintenance, aluminum cladding outside. It's the perfect combination. Our wood is select pine, or you can upgrade to one of eight other species. Our double thick cladding comes in every color you can think of. See pages 8-9.

### **ALL-WOOD**

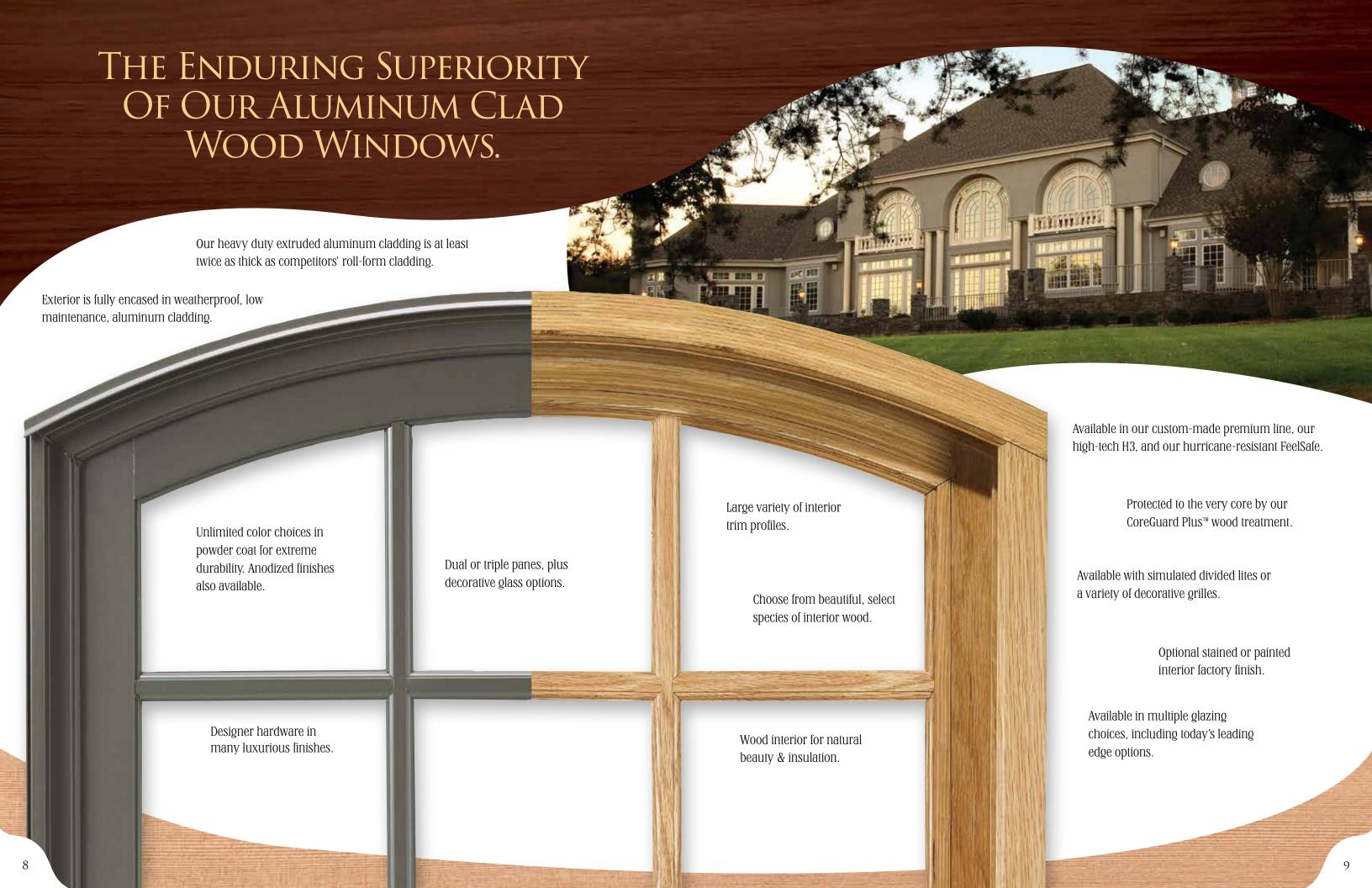
For truly distinctive homes, you can't beat the timeless elegance of all-wood windows and patio doors. Like all our products, long-term durability is ensured by CoreGuard Plus™, the wood treatment proven in rain forest testing. See pages 10-11.

### $H3^{\mathbb{R}}$

When we introduced the H3, it was "The most innovative window of the year." It features advanced energy efficiency and superior quality. With its inventive Fusion Technology™, the H3 integrates three components (extruded aluminum, vinyl and wood) into one perfect window. See pages 46-47.

#### FEELSAFE<sup>TM</sup>

Our hurricane-resistant windows. FeelSafe windows and patio doors feature high-strength, shatter-resistant glass, plus "extreme" engineering and construction. They stand up to the fiercest storm and the most determined burglar. See pages 48-49.





## WARM EVERY ROOM WITH THE NATURAL BEAUTY OF WOOD.











Available in 2.5" or 3.5" sizes in matching

In a perfect world, your windows would match your cabinets perfectly. So, whether it's your den or your kitchen, or throughout the whole house, Sierra Pacific lets you choose from nine beautiful woods, or any other workable species, for your windows, patio doors and trim.







Shown in oak

3-1/2" wíde



Shown in pine



Craftsman

Shown in oak

3-1/2" wide











Colonial

Shown in oak

3-1/2" wide

Shown in pine







Provincial

Shown in oak



Shown in pine











2-3/4" wide

Heritage II Shown in pine

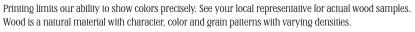


Shown in pine

Shown in pine 2-1/4" wide



Shown in pine 2-1/4" wíde





## COLORS INSPIRED BY NATURE, DESIGNED TO LAST.

## EXTERIOR CLAD FINISHES

### COLOR STAY<sup>™</sup> COLLECTION

Morning Dove Gray 113

Fashion Grav 111

Forest Green 049

Clay 026

Slate Gray 045

Evergreen 009

ICI Brown 056

The exteriors of our clad windows are fully encased in low maintenance, heavy-duty, extruded aluminum. Ours is at least twice as thick as roll-form cladding.

What's more, our finishing process leads the industry in durability and environmental safety. Non-hazardous AAMA 2604 and 2605 powder-coatings have the color retention, surface hardness and scratch resistance necessary to withstand even the harshest conditions.

anodized cladding

with Ovalo trim.

As for colors? Nobody gives you more choices than Sierra Pacific. 75 colors and some sensational textures allow you to add warmth, a splash of cheerfulness or a new statement to your designs. We'll also custom match any color you choose.

Shown in dark bronze and medium bronze



Bríckmould (clad)

Brickmould

3.5" Flat Casing

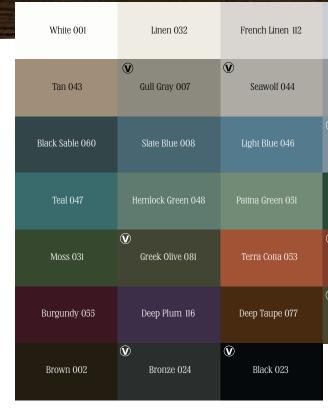
Brickmould

Brickmould

2.5" Flat Casing

Flat Casing

Flat Casing (wood)



## TW Brown 058 Regal Brown 059 PEARL METALLIC COLLECTION

Green 004

Colonial Red 054

Avaílable AAMA

2605 only.

Beige 335

TW Black 061

Sage Green 005

Hartford Green 050

Harvest Cranberry 010

#### **TEXTURED COLLECTION**

Peppered Steel 110	Sift Espresso 097	Mocha 098
Cajun Spice 099	Pesto 100	Available AAMA 2604 only.

## METALLIC COLLECTION

Medium Bronze Pearl 070

Dark Bronze Pearl 071

Alpine Silver 062	Metallic Champagne 063	Bronze Classic 064
Classic Copper 088	Copper Penny 065	Available AAMA 2605 only.

#### WEATHERED COLLECTION

Weathered	Weathered	Weathered
Café Royale 104	Cocoa 105	Brown 034
Weathered	Weathered	Weathered
Bronze 078	Clay 075	Red Pepper 106
Weathered	Weathered	Available AAMA
Rust 076	Basil 107	2605 only.

### INDUSTRIAL COLLECTION

2605 only Medium Bronze Industrial 101 Dark Bronze

### **ANODIZED COLLECTION**



(**V**) Colors available in vinvl Printing limits our ability to show colors precisely See your local representative for actual cladding samples.

## DESIGNER HARDWARE THAT FITS YOUR HANDS AS WELL AS YOUR DÉCOR.





We offer a stylish selection of superbly engineered, beautifully finished handles and locking mechanisms. Each one is specifically designed to complement our windows and patio doors.

With many luxurious finishes to choose from, you'll be able to match your décor perfectly.























Oil-Rubbed Bronze-FB





Our contemporary Encore handle folds out of the way of your window treatments.





Our swinging patio doors come with the security of 3-point locking.

Printing limits our ability to show colors precisely. See your local representative for actual finish samples. All finishes not available on every product.

### TURN BASIC INTO BOASTFUL.

Here's how to make our windows uniquely yours. Personalize them with the classic charm of our wood grilles. Add the authentic styling of our updated divided lites. Or you might choose to warm your dining room with our leaded or stained glass windows.

#### SIMULATED DIVIDED LITE

Our simulated divided lites give you the classic appeal of traditional true divided lites, but without the energy loss caused by individual glass panes. Extruded aluminum outside, natural wood inside, and optional spacers between the glass. Also available in all-wood version.



#### REMOVABLE WOOD GRILLE

Our removable wood grille is the affordable, convenient alternative to divided lites. Simply pop out the grille, wash the window, and pop it back in. Available as full surround in select pine or optional wood species.

## GRILLES BETWEEN THE GLASS

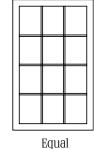
We seal the grille between the panes of glass, so you get the visual appeal you want without the grille ever getting in your way.

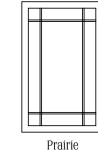


Grilles between the glass come in your choice of profiles: 11/16" or 1" contour or 5/8" flat. Two-tone grilles also available.

#### GRILLE CONFIGURATIONS

Your grilles can be as traditional or as unique as you choose. Our standard configurations include rectangular and Prairie. But with our custom configurations, we're ready to transform your inspiration into reality.








Bronze spacer option shown.

#### SIMULATED DIVIDED LITE PROFILES



## IMPROVE ANY VIEW.

We offer multiple decorative glass styles to help you create unique window designs, filter harsh sunlight or enhance privacy and security. From fancy to simple, formal to casual, each has its own personality and lends its own character to your décor.

For the optimum in one-of-a-kind, custom designed windows, consider our leaded or stained glass. Your options are limitless. We'll work with you to handcraft anything your mind can imagine.



Gluechíp





Standard Obscure



Rain



Narrow Reed



Satin Etch



White Laminated



Beveled Edge



V-Groove

Also available: gray or bronze tinted glass.









## A SPOTLESS FACTORY FINISH.

Nothing beats a factory finish performed with state-of-the-art equipment under rigorously controlled, ultra-clean conditions.

Sierra Pacific gives you two premium options: Ultra Stain and Ultra Coat.
Ultra Stain is an advanced, multi-step process that brings out all the beauty
of your wood interior. Ultra Coat is a white or black durable interior paint.
Both Ultra Stain and Ultra Coat are so tough they resist scratching and

marring and so superior, they provide advanced protection against moisture.



#### ULTRA COAT

White

Black

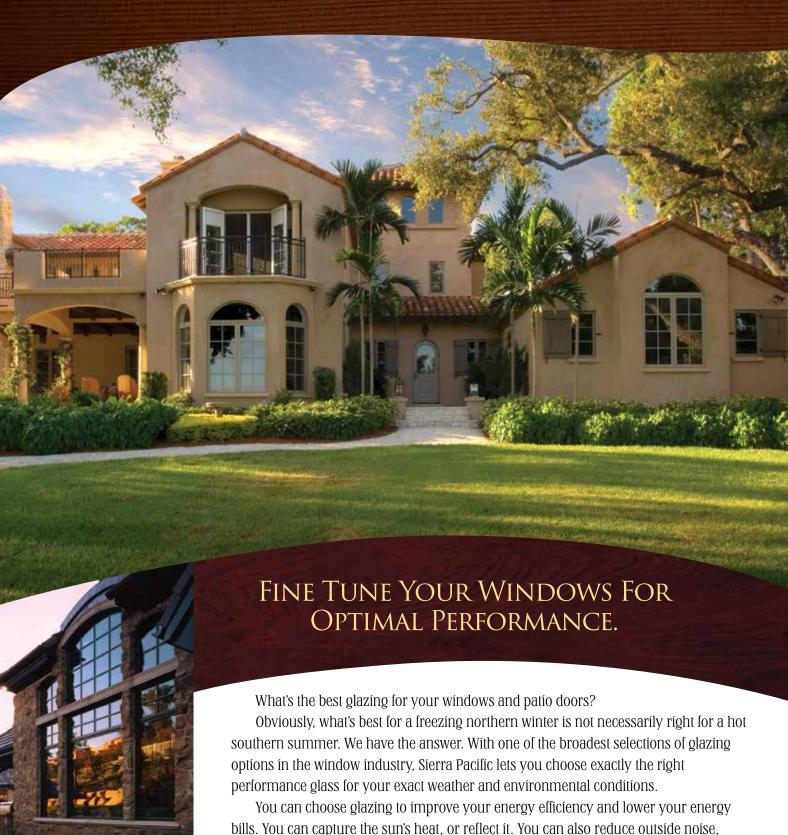
Ultra Stain

Clear

Espresso



## HIGH PERFORMANCE GLAZING OPTIONS.



block the sun's damaging UV rays, or even enhance your privacy.



Low-E 366



Cardinal's triple layer silver product for superior performance. 95% UV protection. Solar heat gain coefficient of 0.27.\* Also available with Preserve® protective film or with Preserve and Neat® coating for a naturally cleaner glass when selecting XL Edge Spacer.

Low-E 366 with i89 Coating\*\*



The same superior performance as regular Low-E 366 (above), but with the addition of i89 coating on the interior surface to increase insulating value and reduce solar heat gain. Meets even the most extreme requirements in the majority of the Canadian Energy Star zones. Also available with Preserve® protective film or with Preserve and Neat® coating for a naturally cleaner glass when selecting XL Edge Spacer.

Low-E 340



Cardinal's newest glazing innovation. It has an amazingly low 0.18\* solar heat gain coefficient to keep out the heat even in the blazing sun. Slightly tinted. Blocks 98% of UV rays. Less heat gain when it's hot, less heat loss when it's cold, and the best glare control under the sun. Also available with Preserve® protective film or with Preserve and Neat® coating for a naturally cleaner glass when selecting XL Edge Spacer.

Low-E 180 Passive Solar



A very high (0.70\*) coefficient for capturing solar heat gain. Ideal for reducing your heating bills in colder climates. Superior insulation value blocks cold and keeps in the heat. Also available with Preserve® protective film or with Preserve and Neat® coating for a naturally cleaner glass when selecting XL Edge Spacer.

Low-E 180 Passive Solar with i89 Coating\*\*



The same superior performance as regular Low-E 180 (above), but with the addition of i89 coating on the interior surface to increase insulating value. Meets even the most extreme requirements in the majority of the Canadian Energy Star zones. Also available with Preserve® protective film or with Preserve and Neat® coating for a naturally cleaner glass when selecting XL Edge Spacer.

**Dual Pane Low-E** 



Insulated for improved energy efficiency. Single surface low-E coating to reduce solar heat gain and block UV rays.

**Triple Pane Low-E** 



Available in a variety of Low-E coating combinations for superior insulation and energy performance.

**Insulated Glass** 



For moderate climates. Basic glazing with basic performance.

**Sound Control** 

Reduces outside noise by as much as 50% while blocking 99% of damaging UV rays. Laminated for shatter resistance. Available insulated or non-insulated.

FeelSafe® Insulated Low-E with or without Sea Turtle Glazing



Protect your home and our sea turtle population. FeelSafe windows and patio doors are engineered inside and out to resist hurricane-force winds, pounding rain, wind-borne debris, and rapid pressure changes that could implode your home or literally blow off the roof. Available in low-E, low-E 366 or low-E 340.

FeelSafe® Laminated with or without Sea Turtle Glazing



For moderate climates, our non-insulated, shatter-resistant FeelSafe glass provides the utmost security—whether your concern is severe storms or intruders. Also available in low-E 366 or low-E 340.

<sup>&#</sup>x27;All values shown are center of glass. \* Interior surface coatings, also known as surface #4, are applied to the interior (room-side surface) of a dual pane IG unit, resulting in improved thermal performance. and lower heating costs. Because the coating reflects heat back into the room, the room-side pane of glass will be slightly colder in winter, causing a higher potential for interior condensation



## CASEMENT WINDOWS

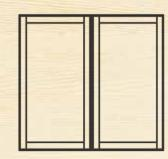


For top-to-bottom, unobstructed views and wide-open ventilation, you can't beat Sierra Pacific casement windows. They come with our Encore handle that folds out when you need it, but stays out of the way of window treatments. Our casements swing open a full 90 degrees for ease of cleaning.

The clean lines and smooth operation of our casement windows make them a favorite across the country. Combine them with other fixed or operable Sierra Pacific windows to create a true room with a view.



Other casement styles.



French Casement (Aluminum Clad Only)



Arched Casement (Alumínum Clad & All-wood)



#### PUSH OUT CASEMENT

With a simple turn of its lever and a gentle push, our new push out casement swings wide open. Stainless steel friction hinges hold it in place. Available with two screen options—a historical hinged version, or our advanced, disappearing roll down model. Available in aluminum clad or all-wood.























27

## AWNING WINDOWS



Like all our products, Sierra Pacific awning windows are custom made, by hand, to your exact specifications. We think you'll notice the difference in how they look and how they perform.

Awning windows are a great choice when you want the fresh air of an open window even if it's raining. Our awning windows are commonly used alone or combined underneath a large picture window to provide ventilation.







Encore folding handle
























Oil-Rubbed Bronze-FB

## SINGLE AND DOUBLE HUNG WINDOWS

We've updated this classic window design and turned it into an efficient, high performance product. Our single hung version features a fixed top sash and an easy-tilt bottom. On the double hung, both sash tilt in for easy cleaning.

They're a piece of artwork all by themselves. But when configured with other Sierra Pacific windows, they can turn an ordinary wall into an extraordinary vision.



Our single and double hung windows have a low maintenance clad exterior and a beautiful wood interior. Our concealed wood jambliner is a big upgrade over other manufacturers' vinyl version. Our double hung is also available in all-wood.





Standard lock.







Optional sash lift handle.



Bright

Brushed



# MONUMENT HORIZONTAL SLIDING WINDOWS



For a more unique style and a slightly more contemporary look than a traditional double hung window, try a slider. For added design flexibility, ours are available with two lites or three.

Horizontal sliding windows are a good alternative for locations where you don't want the sash of a casement or awning window sticking out in the way—on your deck, perhaps. But that's merely a practical reason for choosing them. Many people simply prefer the clean lines and smooth, gliding operation of our sliding windows.









## SLIDING PATIO DOORS



Slide open a Sierra Pacific patio door and discover the meaning of the term "smooth as silk."

The all-natural, all-wood interior is visually free of any man-made components to satisfy a real perfectionist. A sliding patio door is a great space-saving option compared to an inswing version. Available as a standard or French sliding patio door.

Coastal builders should be especially interested because our French patio door is available with shatter-resistant FeelSafe glass, built to withstand hurricane conditions.

#### Alumínum Clad Wood & All-Wood









Optional footbolt Available in matching finish.





Champagne





Brass



Chrome



Chrome



Bronze-FB



Nickel PVD

FeelSafe

Brass



Two-point locking (standard)





SPECIALTY DOORS & WINDOWS



Open wide and say "Wow!"

Our specialty doors and windows glide wide open to create unobstructed views and transform living space. Our Lift & Slide Door System uses a roller system that lifts the door to roll easily, then lowers the panel to lock in place for an incredible seal against the elements.

Our bi-fold panels stack against the wall, while our multi-slide panels glide completely into the wall and disappear. Amazingly, they can even go around a corner.

Available with a wide range of sizes and configurations up to 23 feet wide, our specialty products have nearly limitless applications for both residential and commercial projects.

Bi-folds are available in low-maintenance aluminum clad or all-wood exteriors. Multi-slides and Lift & Slides feature our aluminum clad exterior.





# UPGRADE YOUR EXPECTATIONS, NOT YOUR BUDGET.



When we introduced our advanced H3 window, Window & Door magazine named it "the most innovative window of the year."

Since then, we've made it even better.

At the core of the H3 is our patented Fusion Technology™. It integrates three perfect materials-extruded aluminum, vinyl and wood-into one perfect window. This unique fusion results in improved durability and performance, noticeably enhanced aesthetics, an extreme seal, and easier installation.

The H3 is available in an option-rich, easy-tilt double hung, as well as casement, awning, picture windows and horizontal sliders.

The H3 is the smart choice for new construction or replacement. For more information, ask for our H3 catalog.





## STORM SHUTTERS HAVE MET THEIR MATCH.



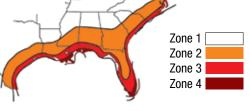


If you're building or remodeling in a hurricane area, you need to feel safe. FeelSafe windows and patio doors are engineered inside and out to meet some of the highest wind, water and structural performance ratings of any window or door in the United States.

While traditional glass will shatter into thousands of pieces on impact, FeelSafe's layered laminated glass remains intact. It dramatically reduces the risk of injury to you and your family, while protecting everything inside your home from severe wind and water damage. (Available in insulated and non-insulated.)

Yet there's another danger that's even worse. In a hurricane, the atmospheric pressure outside your home varies significantly from the pressure inside. If one window bursts, the outside pressure rushes in-potentially blowing the roof off your home or taking it all down. However, since FeelSafe laminated glass remains intact, it keeps the storm outside and preserves your building envelope.

For more information, ask for our FeelSafe catalog.





FeelSafe Casement





FeelSafe Outswing Patio Doors









# LIGHT COMMERCIAL WAS NEVER SO BEAUTIFUL.

Our light commercial products offer a combination of historic styling and contemporary engineering. They frame any view with sleek, natural, all-wood beauty.

Whether your next project is new construction, renovation or remodeling, you'll find what you're looking for in the Sierra Pacific lineup. If not, we'll gladly custom build to your exact specifications.

And to help your vision come to life, our growing network of Architectural Consultants will give you direct access to specifications, engineering and additional design needs.







## ARCHITECTURAL SERVICES GROUP

Every commercial construction job presents unique and diverse challenges. Along with our company stores and dealers, our Architectural Services Group can be a valuable resource in ensuring your project's success.

Our approach is personal and solutions-driven. We'll work with you as a team, presenting custom options, and consulting on shop drawings and CAD plans.



The center photos and bottom right photo courtesy of architects, JRA Architects, Louisville, KY.

## REPLACEMENT WINDOWS AND PATIO DOORS.





## TRANSCEND®



















Our Transcend lineup is perfect for replacements, renovations, remodeling or rebuilding. While most replacement windows come in very limited sizes, styles and options, Transcend offers nearly unlimited choices and flexibility. So you can match your existing décor, or redo any room with the look you've always wanted.

Your Sierra Pacific representative has the professionals who make window replacement easy. They'll do everything—the measuring, the ordering, the installation and, of course, the clean up. They can replace your windows without even making a mark on your wallpaper. Or they can transform a worn out little double hung into a room-brightening patio door.

For more information, ask for our Transcend catalog.



# FINALLY, VINYL WINDOWS WITH SIERRA PACIFIC DNA.



Our vinyl windows and patio doors are proof that high quality and high performance don't have to be high priced.

We make all our vinyl products right in our Sierra Pacific manufacturing facility. So they offer many of the same features and design options as on our premium wood products.

We use the newest materials, innovative engineering and advanced technologies to enhance

their beauty, solid integrity and durability.

Sierra Pacific vinyl windows and patio doors are available as new construction and replacement products. For more information, ask for our vinyl catalog.









Choose from a complete lineup of operating styles, sizes and shapes. A full range of glazing options—from decorative to energy-efficient. A rainbow of durability-tested exterior colors. And any grille pattern you can imagine; featuring simulated divided lites or grilles between the glass.



### TRANSOMS, SIDELITES AND OTHER GEOMETRIC SHAPES

#### CONSTRUCTION

- Available in aluminum clad wood, all-wood and FeelSafe product lines.
- Natural pine interior standard. Prime, paint or stain optional.
- · CoreGuard wood treatment.
- · Alternative wood species optional.
- ·Basic jamb width 4-9/16".
- For shapes over sliding patio doors, the basic jamb width is 5".

#### PERFORMANCE GLAZING

· Available in all glazing options.

#### DIRECT SET

· Glass set directly into frame.

#### SASH AND FRAME

- Fixed sash installed in frame or jamb.
- · Non-radius or radius shapes.

#### OPTIONS

Decorative glazing: Bronze, gray, obscure or stained glass.

Grilles: Simulated divided lite, removable wood grilles or grilles between the glass. Other options: Standard extension jambs to 8-1/8".

• Non-standard sizing to 1/16". Contact your Sierra Pacific representative for size limitations.

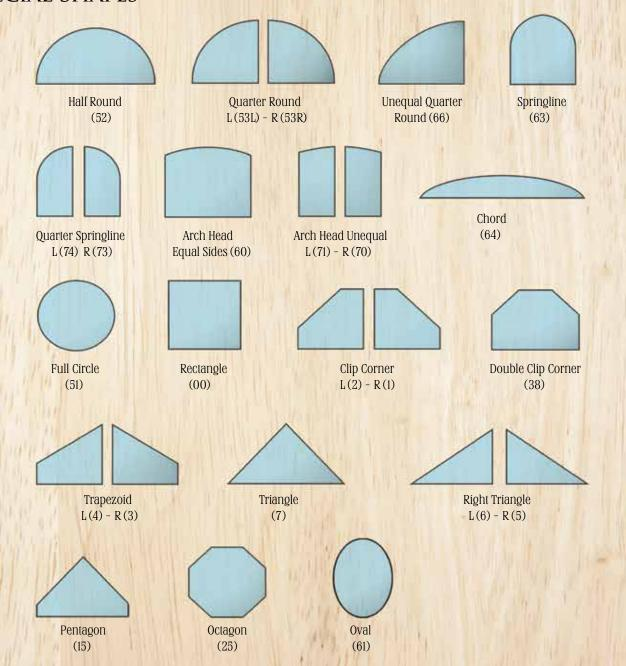
· Alumínum clad wood and

FeelSafe: Extruded aluminum drip cap.

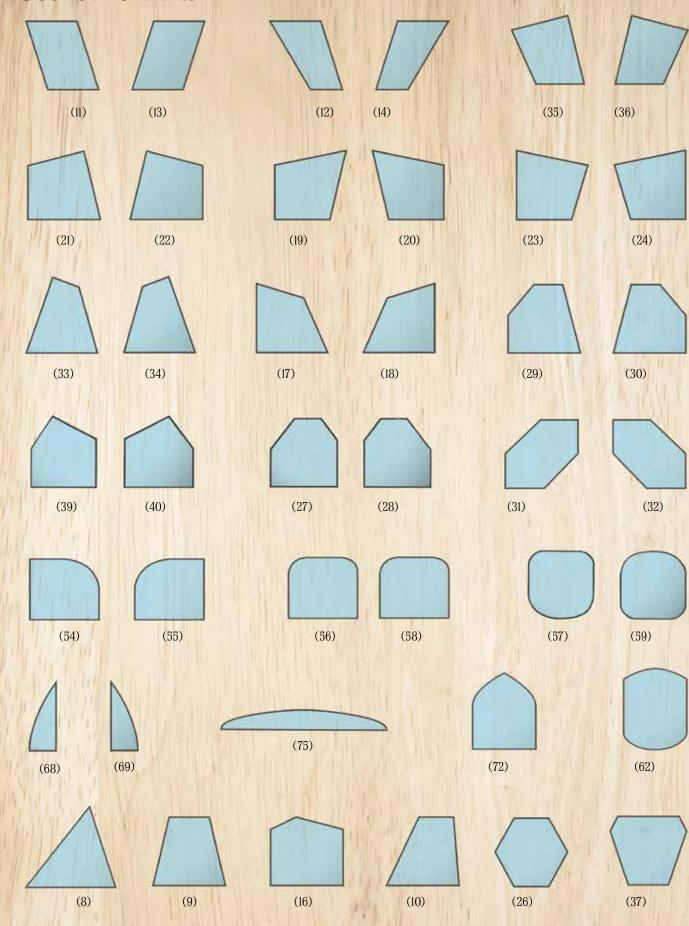
•Aluminum clad brickmould applied.

All-wood: Exterior casing in flat casing, brickmould or basic unit.

#### SPECIAL SHAPES



#### **CUSTOM SHAPES**





At Sierra Pacific, we believe healthy trees, good water quality and enduring wildlife habitat are the natural result of sound forest management practices. That's why we adhere to the environmental protection standards of the Sustainable Forestry Initiative® (SFI) and go beyond the forestry regulations in California and Washington - the highest standards in the world.

We bring in our own Professional Foresters and Wildlife Biologists to help protect wildlife habitat, watercourses and plant life, and to help manage our lands based on "sustained yield" practices. As a result, Sierra Pacific Industries plants 7 million new trees every year and will nearly triple the amount of wood growing on its lands in the next 100 years, with average tree diameters nearly doubling in that time.





for the communities we call home. It also allows us to maintain continuous quality control from the moment our tree seeds are planted until our beautiful wood windows are produced, approved and delivered to you.

To learn more about how Sierra Pacific Industries protects, preserves and invests in its own forest lands, visit spi-ind.com.









# TRUE VERTICAL INTEGRATION SETS US APART.


Sierra Pacific Windows is part of Sierra Pacific Industries, which owns 1.9 million acres of timberland in California and Washington state. Our vertical integration gives us total control of manufacturing, from planted seed to delivered window and door. The result? Nothing but the best gets passed onto you.



## A WARRANTY AS TOUGH AS THE PRODUCT IT GUARANTEES.

Sierra Pacific Windows and Doors are backed by our fully transferable 30/20 Limited Warranty (20/10 for commercial products). It provides 30 year residential AAMA 2605 clad exterior coating coverage, 20 year insulated glass coverage, 10 year parts coverage, 2 year labor coverage, and 10 year AAMA 2604 clad exterior coating coverage. For warranty specifics, please refer to SierraPacificWindows.com.





SierraPacificWindows.com | P.O. Box 8489, Red Bluff, CA 96080 | 800-824-7744 | A Division of

